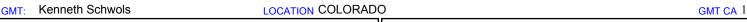
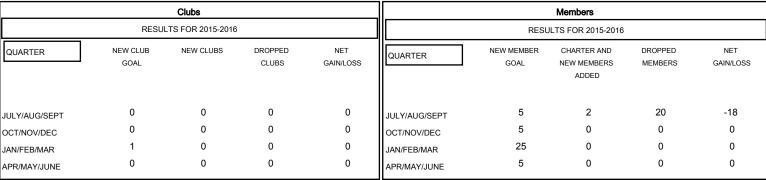


MONTHLY MEMBERSHIP PROGRESS REPORT

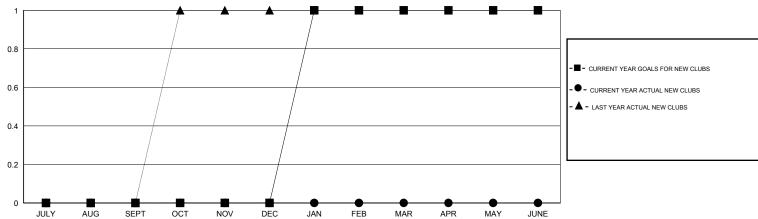
District 6 W

Results as of: 7/31/2015

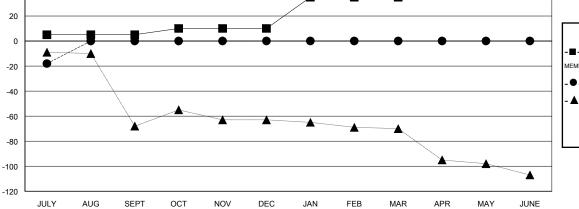




GOALS AND ACTUAL NEW CLUBS CUMULATIVE







-■-	CURRENT YEAR GOALS FOR NEW		
MEMBERS			

CURRENT YEAR ACTUAL MEMBERS

- ▲ - LAST YEAR ACTUAL MEMBERS

DROPPED CLUBS: 0	
DROPPED MEMBERS	
DECEASED	0
CLUB CANCELLED	0
OTHER	20
TOTAL	20

1 CLUBS OF 31 ADDED 1 OR MORE NEW MEMBERS	GENDER DISTR MALE FEMALE	605 (66.56%) 304 (33.44%)	
CLICK HERE FOR HEALTH ASSESSMENT DATA	FAMILY UNIT MEMBER		176 88

NON-HEAD OF HOUSEHOLD

40

88